Compact Sensor Board





CSB - Compact Sensor Board

Electronic Sensor Board for oxygen sensors by SENSORE Electronic

Main Features

- Compatible with O2-Sensor-types SO-zz-xxx
- Supply voltage 12Vdc
- Output signal 0-5Vor 4-20mA according to O2-concentration
- Also available as calibrated package (sensor + electronic)
- Fixed heater voltage intended for ambient temperatures 0-40°C



Sensor Compatibility

Compatible with sensors: SO-zz-xxx (see sensor data sheet)
TO-8 standard types can be mounted directly on the PCB
Other types can be connected via 6-pol. interface
Based on the selected sensor type, the sensor board will be delivered with a fixed configuration for sensor and heater voltage



Supply voltage: 12V ± 1V Typical current consumption: 200mA

Measuring range

Depending on selected sensor type

Output characteristic:

Standard: Vout (O2) = 0-5V

Or alternative: $Iout(O2) = 4-20mA \text{ (maximal resistive load: } 100\Omega)$

Linearization of the sensor characteristic is not provided:

 $V_{out}(O_2)$ Oxygen concentration in Vol. -% k_u , k_i Specific sensor type constant

$$V_{out}(O_2) = -k_U \cdot \ln \left(1 - \frac{[O_2]}{100\%} \right) \qquad \text{or} \qquad I_{out}(O_2) = 4mA - k_I \cdot \ln \left(1 - \frac{[O_2]}{100\%} \right)$$

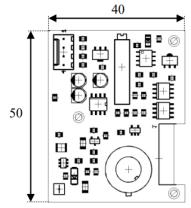


Absolute maximum ratings

Values beyond these limits might cause permanent damage

Sensor Type	max. O ₂ [Vol%]	k _u [V]	k ₁ [mA]
SO-zz-010	1	497,50	1591,99
SO-zz-020	2	247,49	791,97
SO-zz-050	5	97,48	311,93
SO-zz-250	25	17,38	55,62





(dimensions in mm)



2

Calibration

Single point calibration via potentiometer

It is also possible to purchase an already calibrated system (electronic + sensor)

Accuracy

1% of measuring range @ $T_{ambient}$ =25°C ±10°C (assuming a calibration at 25°C)

4pol interface X1

Power supply (12V) and Signal out Compatible connector: JST EHR-4

Pin Assignment: depending on output type (0-5V or 4-20mA)

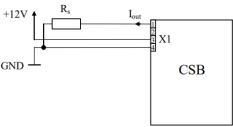
AGND and Power-GND are connected on the CSB, other configurations upon request.

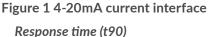
6pol interface X2

Optional external sensor connection

Compatible Connector: Lumberg 3521 06 Pin Assignment: 1 (black) S-

2 (red) S+ 3 (violet) H+ 4 (violet) HS+ 5 (white) HS-6 (white) H-





<20 sec. (depends on sensor type)

Warm up time

Approx. 2min.

Permissible ambient temperatures

T_{ambient} = 0...40°C for sensor directly mounted on the CSB

Higher sensor ambient temperatures are possible if a connection via 6-pol interface is used. Such applications can be evaluated upon request.



CAUTION

 $\pm 12V$

Power GND

Figure 2 0-5V voltage interface

CSB

SENSORE Electronic GmbH is part of the Process Sensing Technologies Group (PST).

As customer applications are outside of PST control, the information provided is given without legal responsibility. Customers should test under their own conditions to ensure the equipment is suitable for the intended application(s).

We adopt a continuous development program which sometimes necessitates specification changes without notice.

For technical assistance or enquiries about other options, please contact us here:

sensors@processsensing.com

Aufeldgasse 37-39 | A-3400 Klosterneuburg Tel. +43 2243 450-0 © 2023 Process Sensing Technologies

ProcessSensing.com